PISTACHIO JUNIOR 1 BED / 1 BATH INDOOR 405 SF / OUTDOOR 0-42 SF / TOTAL 405-447 SF

4

Ĥ

E

2

1

13

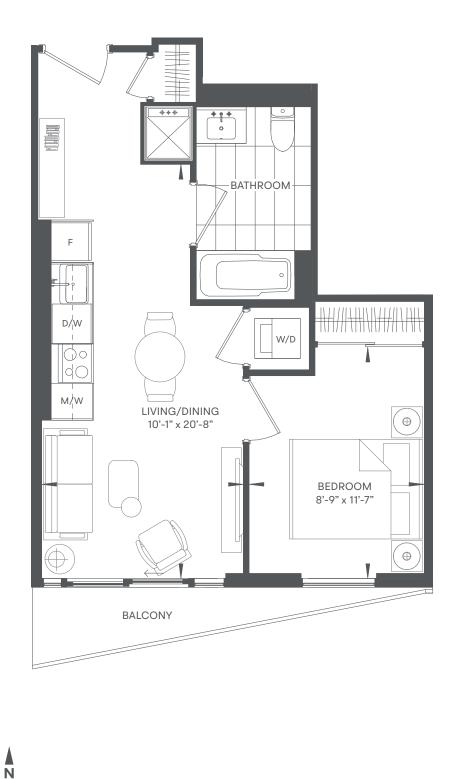
12 11





Floor plans are intended to give a general indication of the proposed layout only. All images and dimensions are not intended to form part of any agreement. Dimensions and layouts are not exact. Actual useable room sizes and usable floor space may vary from stated floor area. Furniture and fixture representations are for illustration purposes only and do not reflect electrical plans for the suite. Suites are sold unfurnished. Features, finishes, sizes and specifications are subject to change without notice. *Unit sizes and balcony / terrace sizes vary based on floor and suite location. E. & O. E.

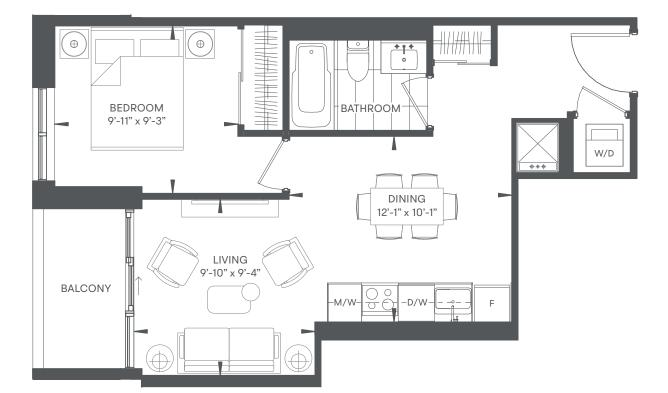
LAUREL 1 bed / 1 bath INDOOR 465 SF / OUTDOOR 38 SF / TOTAL 503 SF

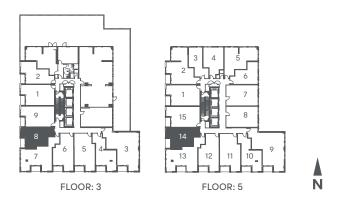


H



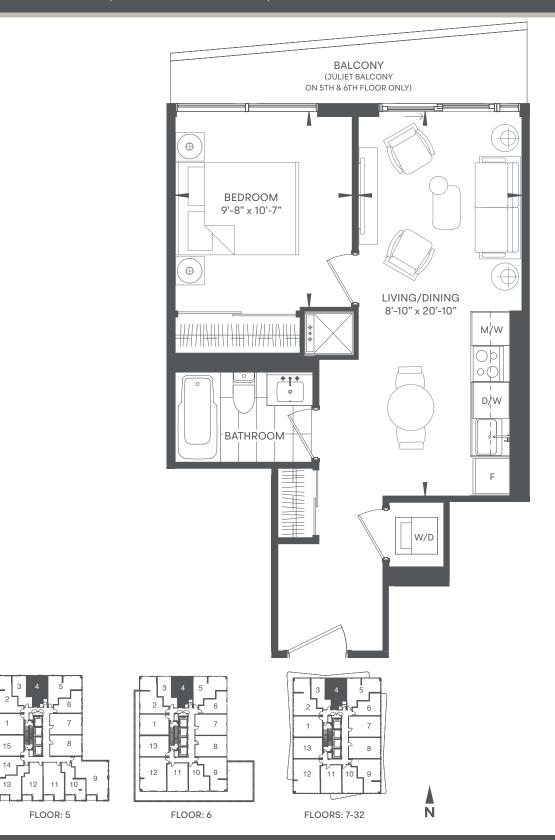








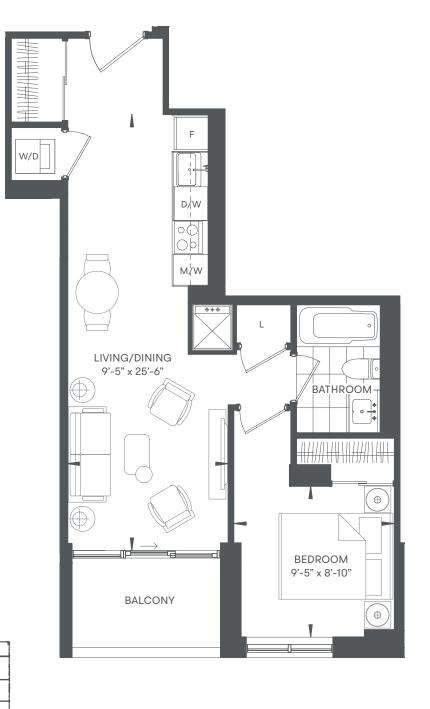






HONEYDEW

1 bed / 1 bath indoor 535 sf / outdoor 45 sf / total 580 sf





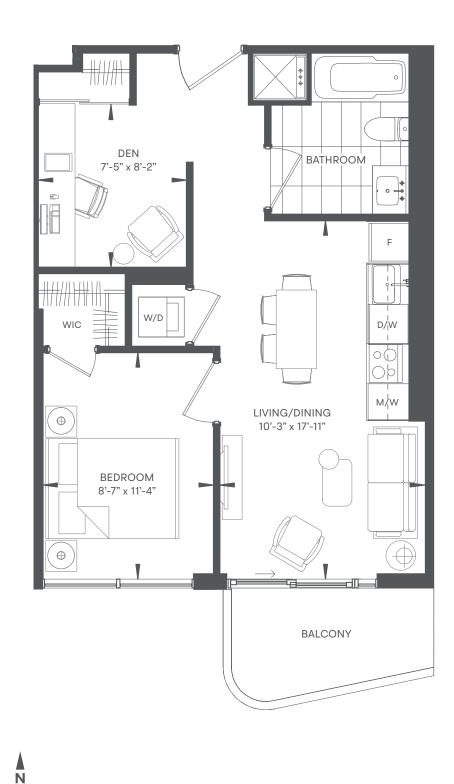
Floor plans are intended to give a general indication of the proposed layout only. All images and dimensions are not intended to form part of any agreement. Dimensions and layouts are not exact. Actual useable room sizes and usable floor space may vary from stated floor area. Furniture and fixture representations are for illustration purposes only and do not reflect electrical plans for the suite. Suites are sold unfurnished. Features, finishes, sizes and specifications are subject to change without notice. *Unit sizes and balcony / terrace sizes vary based on floor and suite location. E. & O. E.

A N





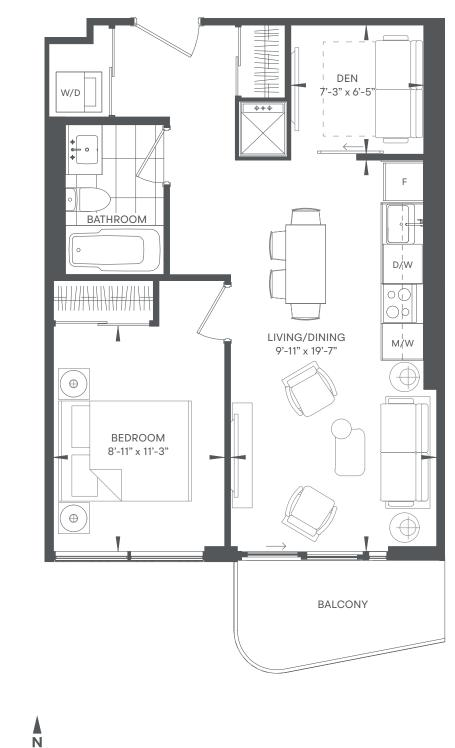


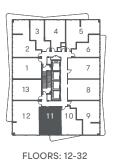




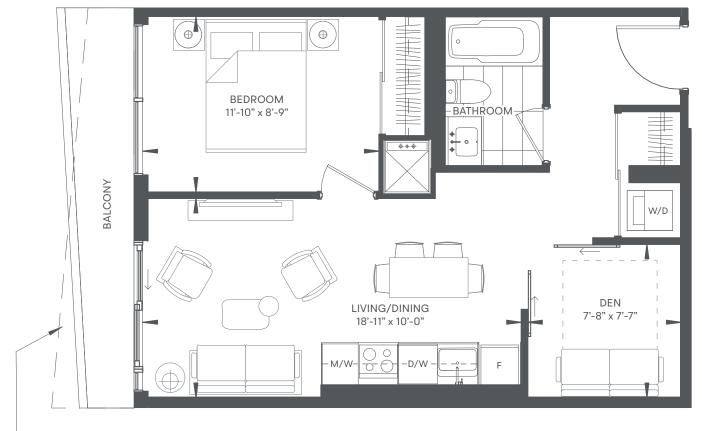












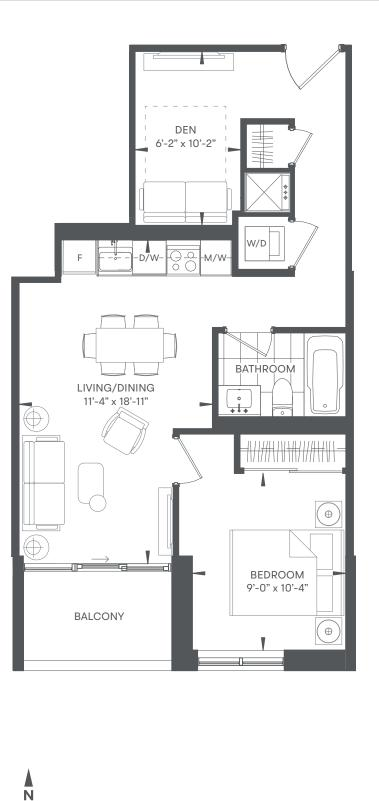
SUITE TYPE 13 BALCONY EXTENT SHOWN DOTTED



N



KELLY 1 bed + den / 1 bath INDOOR 600 SF / OUTDOOR 45 SF / TOTAL 645 SF

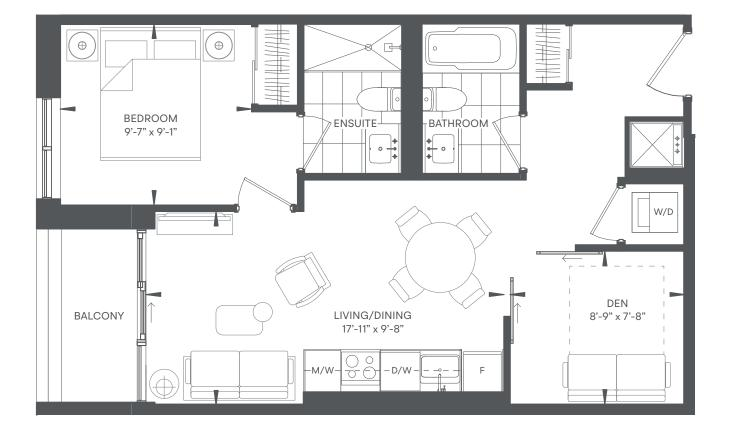


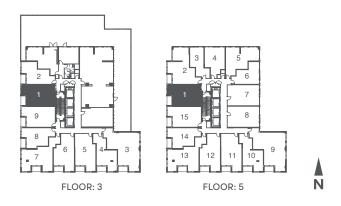






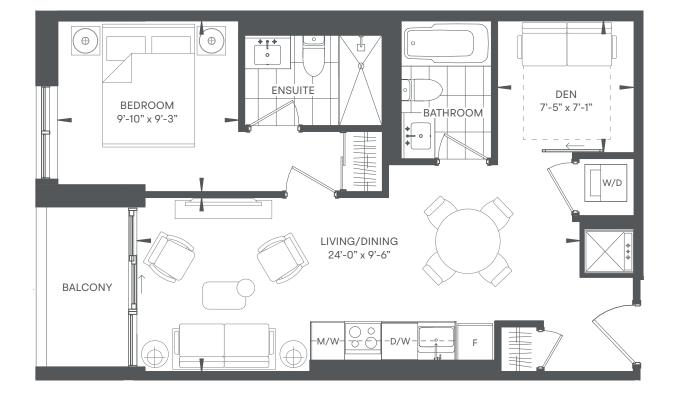












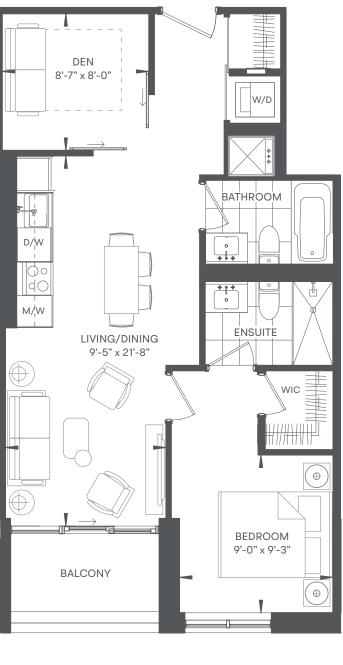




SEA

1 bed + den / 2 bath INDOOR 652 sf / OUTDOOR 45 sf / TOTAL 697 sf





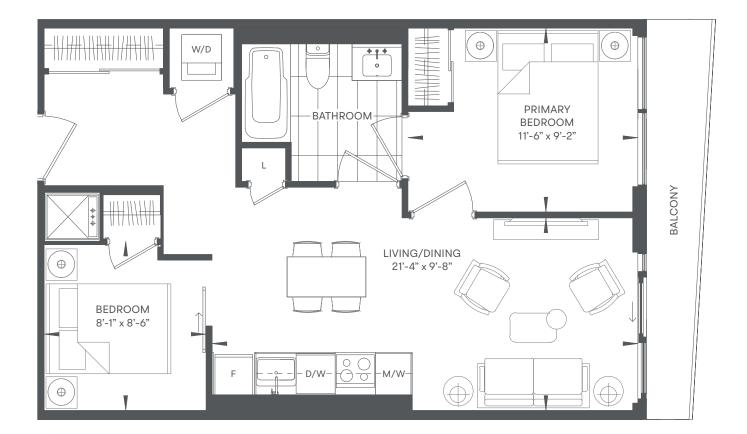


Floor plans are intended to give a general indication of the proposed layout only. All images and dimensions are not intended to form part of any agreement. Dimensions and layouts are not exact. Actual useable room sizes and usable floor space may vary from stated floor area. Furniture and fixture representations are for illustration purposes only and do not reflect electrical plans for the suite. Suites are sold unfurnished. Features, finishes, sizes and specifications are subject to change without notice. *Unit sizes and balcony / terrace sizes vary based on floor and suite location. E. & O. E.

A N









A N

Floor plans are intended to give a general indication of the proposed layout only. All images and dimensions are not intended to form part of any agreement. Dimensions and layouts are not exact. Actual useable room sizes and usable floor space may vary from stated floor area. Furniture and fixture representations are for illustration purposes only and do not reflect electrical plans for the suite. Suites are sold unfurnished. Features, finishes, sizes and specifications are subject to change without notice. *Unit sizes and balcony / terrace sizes vary based on floor and suite location. E. & O. E.











N



CLOVER 2 bed / 2 bath INDOOR 775 SF / OUTDOOR 45 SF / TOTAL 820 SF

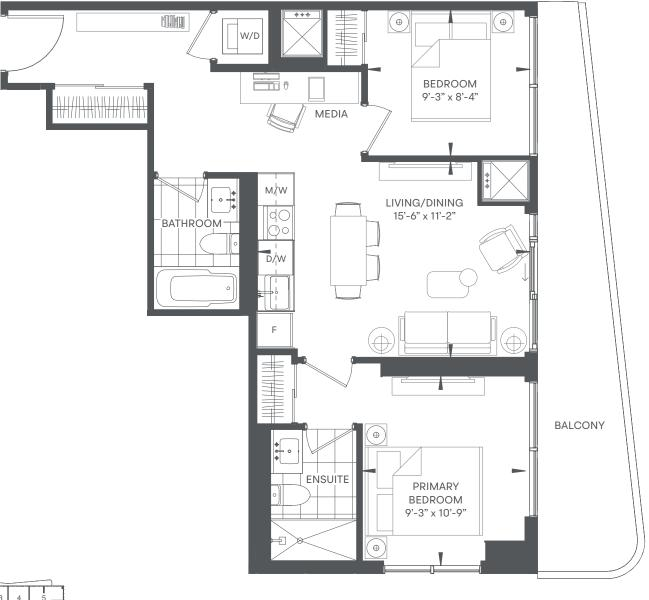








FOREST 2 bed + media / 2 bath INDOOR 690 SF / OUTDOOR 131 SF / TOTAL 821 SF





N



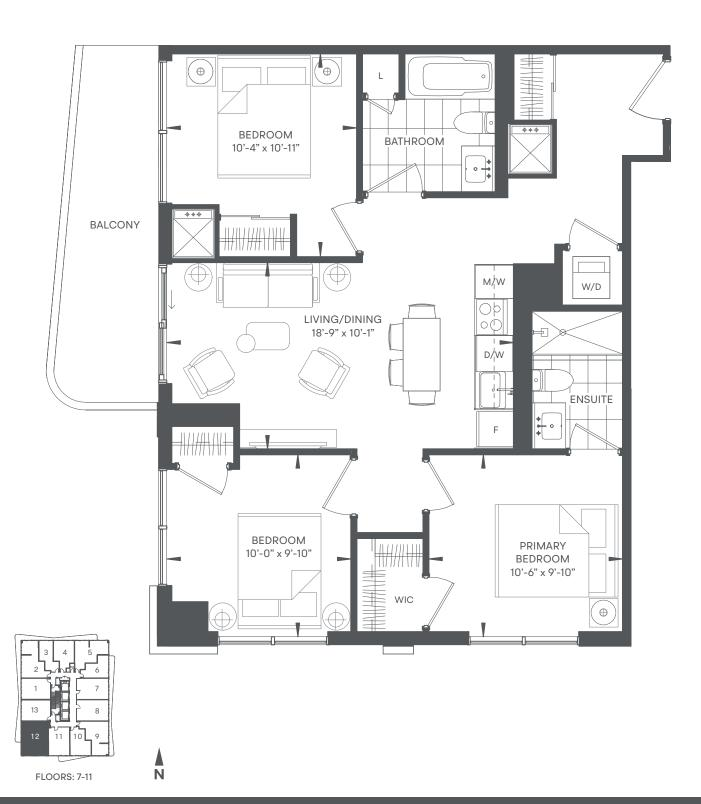






Ñ





MIIC









A N

Floor plans are intended to give a general indication of the proposed layout only. All images and dimensions are not intended to form part of any agreement. Dimensions and layouts are not exact. Actual useable room sizes and usable floor space may vary from stated floor area. Furniture and fixture representations are for illustration purposes only and do not reflect electrical plans for the suite. Suites are sold unfurnished. Features, finishes, sizes and specifications are subject to change without notice. *Unit sizes and balcony / terrace sizes vary based on floor and suite location. E. & O. E.

JUNGLE 3 bed + den / 2 bath INDOOR 1,000 sf / OUTDOOR 45 sf / TOTAL 1,045 sf



