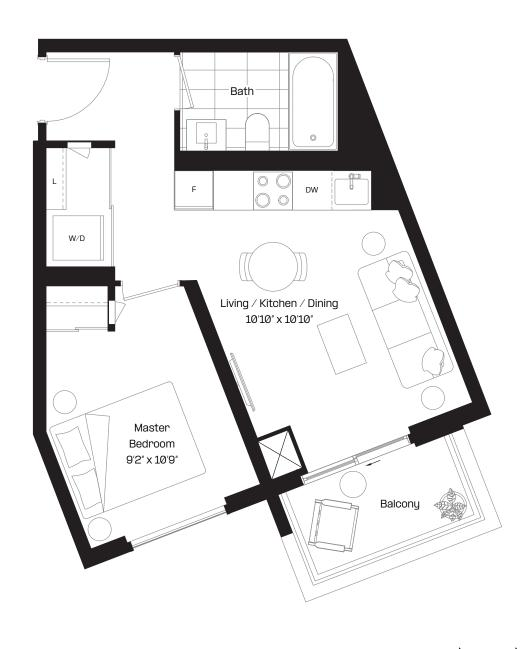


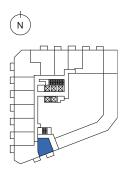
#### 1 Bed | 1 Bath

Interior: 459 sq. ft.

Exterior: 46 sq. ft.

Total: 505 sq. ft.





Level 4

almadev



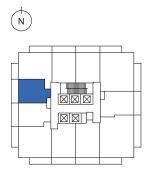
#### 1 Bed | 1 Bath

Interior: 488 sq. ft.

Exterior: 97 sq. ft.

Total: 585 sq. ft.





Level 6-38

almadev

### A-AD1-A



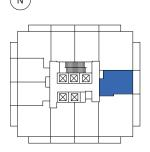
#### 1 Bed | 1 Bath

Interior: 518 sq. ft.

Exterior: 97 sq. ft.

Total: 615 sq. ft.





Level 8, 18, 28

almadev

# **A-A4** (**BF**)

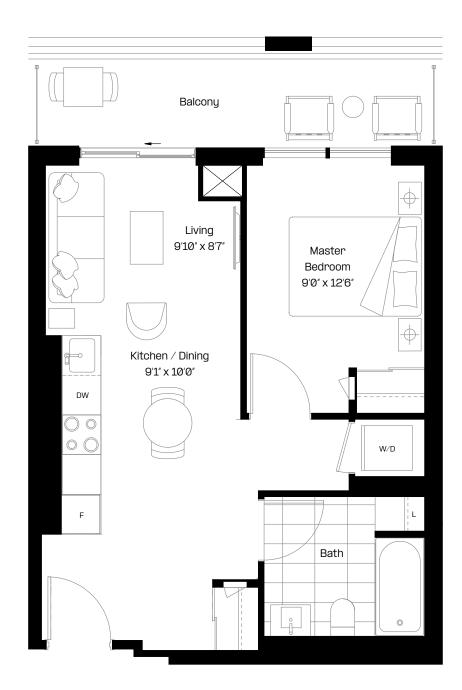


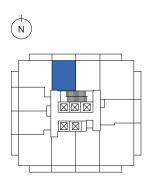
#### 1 Bed | 1 Bath

Interior: 521 sq. ft.

Exterior: 98 sq. ft.

Total: 619 sq. ft.





Level 6-38

almadev



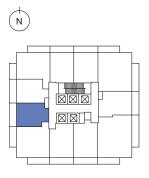
#### 1 Bed + Den | 1 Bath

Interior: 508 sq. ft.

Exterior: 97 sq. ft.

Total: 605 sq. ft.





Level 6-38

almadev

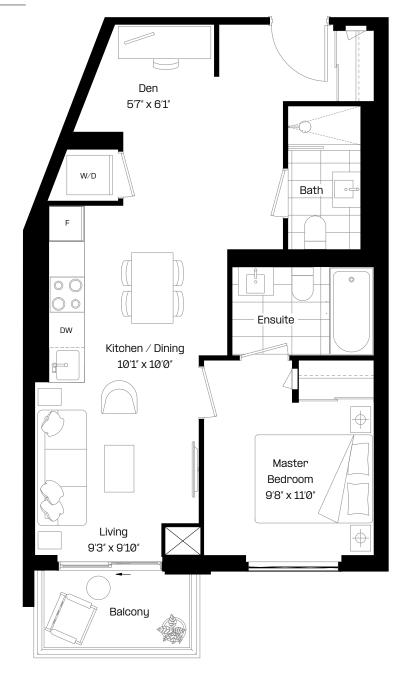


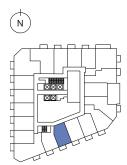
### 1 Bed + Den | 2 Bath

Interior: 599 sq. ft.

Exterior: 46 sq. ft.

Total: 645 sq. ft.





Level 2-3

almadev



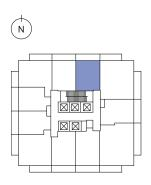
### 1 Bed + Flex | 1 Bath

Interior: 520 sq. ft.

Exterior: 98 sq. ft.

Total: 618 sq. ft.





Level 6-38

almadev

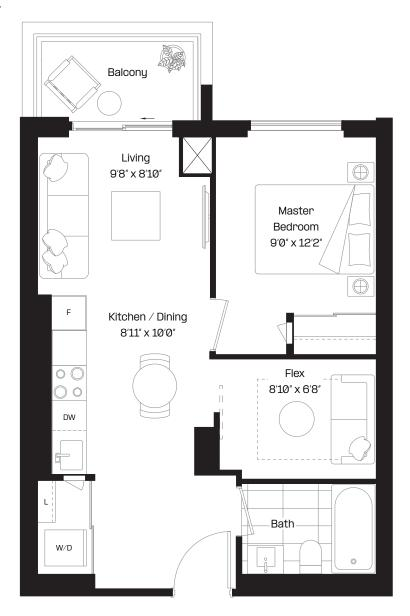


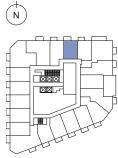
### 1 Bed + Flex | 1 Bath

Interior: 532 sq. ft.

Exterior: 46 sq. ft.

Total: 578 sq. ft.





Level 2 almadev

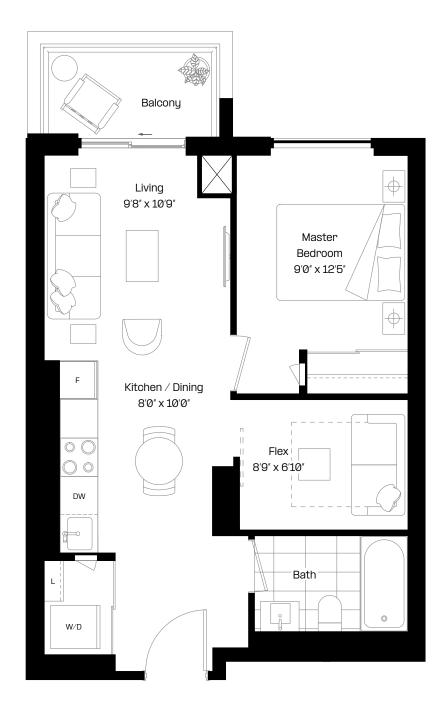


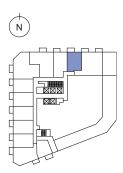
### 1 Bed + Flex | 1 Bath

Interior: 551 sq. ft.

Exterior: 46 sq. ft.

Total: 597 sq. ft.





Level 4

almadev



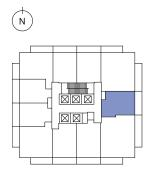
### 1 Bed + Flex | 1 Bath

Interior: 551 sq. ft.

Exterior: 97 sq. ft.

Total: 648 sq. ft.





Level 6-7, 9-17, 19-27, 29-38

almadev

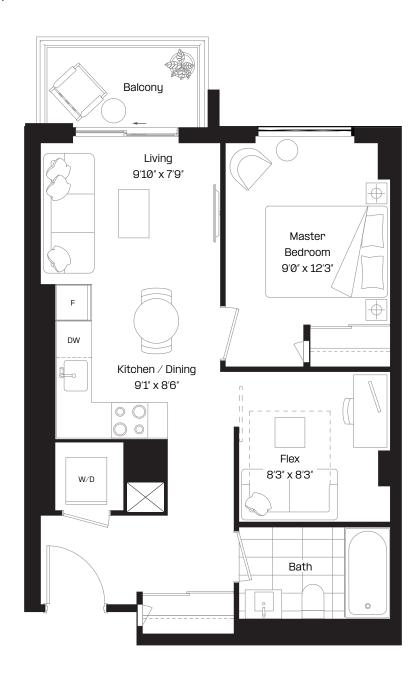


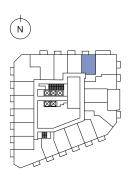
### 1 Bed + Flex | 1 Bath

Interior: 555 sq. ft.

Exterior: 46 sq. ft.

Total: 601 sq. ft.





Level 2

almadev

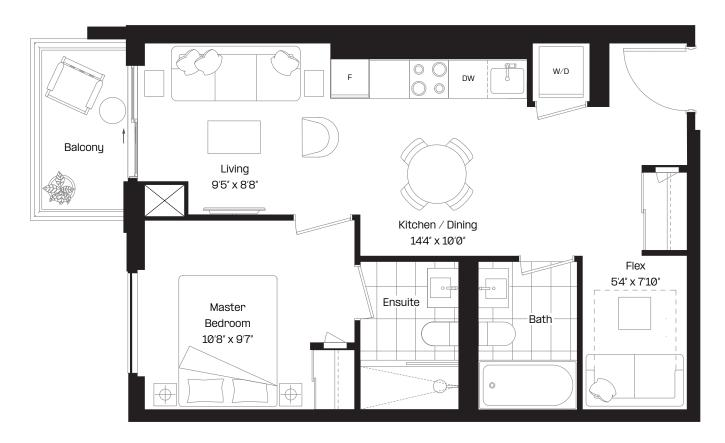


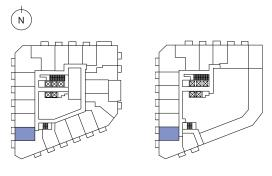
### 1 Bed + Flex | 2 Bath

Interior: 568 sq. ft.

Exterior: 45 sq. ft.

Total: 613 sq. ft.





Level 2–3 Level 4

almadev



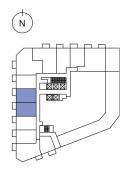
#### 1 Bed + Flex | 2 Bath

Interior: 568 sq. ft.

Exterior: 45 sq. ft.

Total: 613 sq. ft.





### Level 4

almadev

### A-AD8-A



#### 1 Bed + Flex | 2 Bath

Interior: 568 sq. ft.

Exterior: 45 sq. ft.

Total: 613 sq. ft.





### A-AD8-B



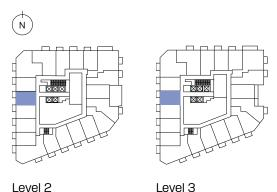
#### 1 Bed + Flex | 1 Bath

Interior: 568 sq. ft.

Exterior: 45 sq. ft.

Total: 613 sq. ft.





almadev

# **A-AD8** (**BF**)



almadev

#### 1 Bed + Flex | 1 Bath

Interior: 568 sq. ft.

Exterior: 45 sq. ft.

Total: 613 sq. ft.







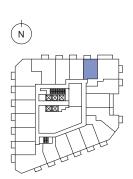
### 1 Bed + Flex | 1 Bath

Interior: 569 sq. ft.

Exterior: 45 sq. ft.

Total: 614 sq. ft.



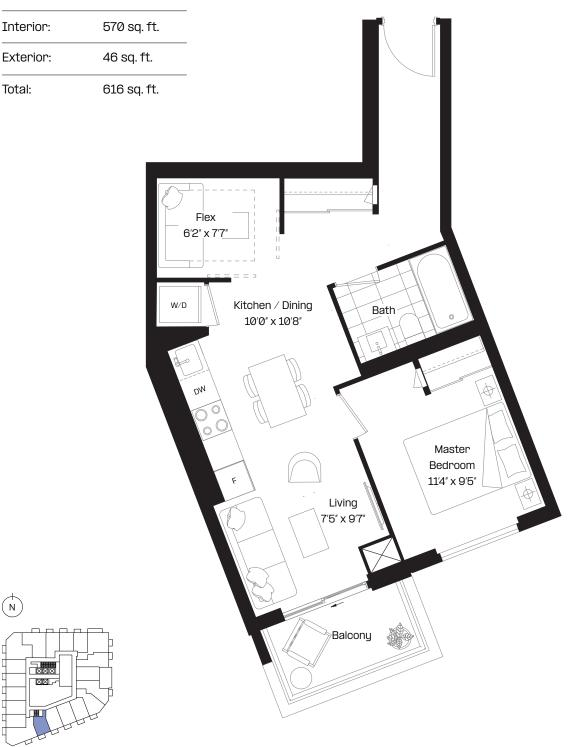


Level 3

almadev



### 1 Bed + Flex | 1 Bath



Level 2-3 almadev



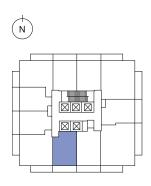
#### 1 Bed + Flex | 1.5 Bath

Interior: 573 sq. ft.

Exterior: 99 sq. ft.

Total: 672 sq. ft.





Level 6-38

almadev

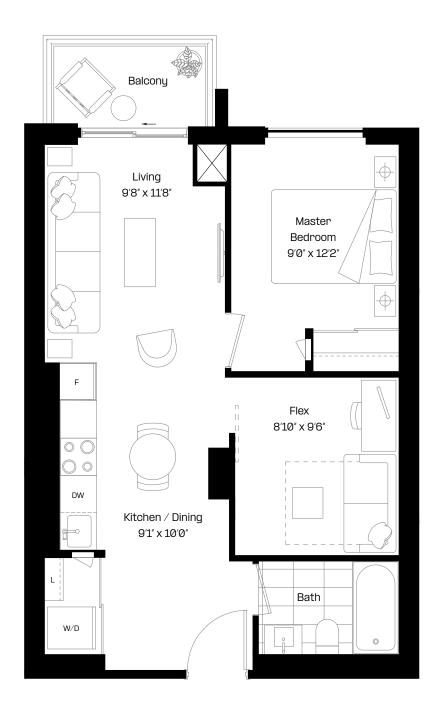


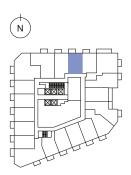
### 1 Bed + Flex | 1 Bath

Interior: 589 sq. ft

Exterior: 45 sq. ft.

Total: 634 sq. ft.





Level 3 almadev



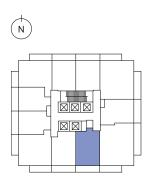
#### 1 Bed + Flex | 2 Bath

Interior: 603 sq. ft.

Exterior: 98 sq. ft.

Total: 701 sq. ft.





Level 6-38

almadev

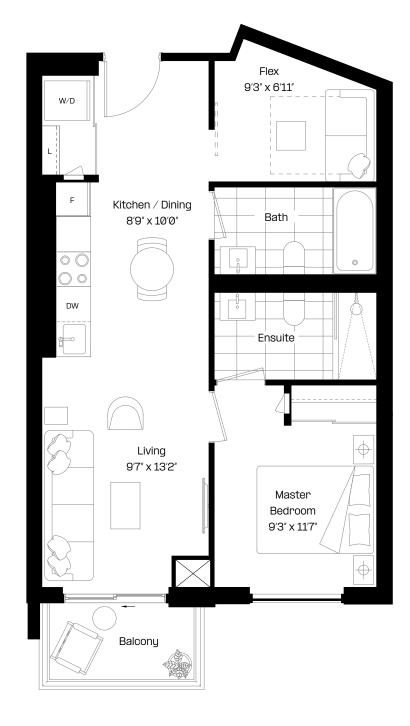


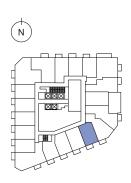
#### 1 Bed + Flex | 2 Bath

Interior: 626 sq. ft.

Exterior: 46 sq. ft.

Total: 672 sq. ft.





Level 2-3

almadev



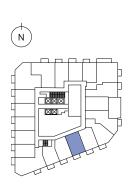
#### 1 Bed + Flex | 2 Bath

Interior: 628 sq. ft.

Exterior: 46 sq. ft.

Total: 674 sq. ft.





Level 2-3

almadev



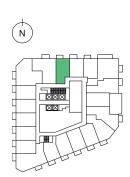
#### 2 Bed | 2 Bath

Interior: 661 sq. ft.

Exterior: 46 sq. ft.

Total: 707 sq. ft.





Level 2

almadev



#### 2 Bed | 2 Bath

Interior: 672 sq. ft.

Exterior: 151 sq. ft.

Total: 823 sq. ft.



Level 6–38

This plan is not to scale and is subject to architectural review and revision. Floor plans are intended to give a general indication of the proposed layout only. All images and dimensions are not intended to form any part of a contract or warranty. The number of units per floor and the number of floors may be reduced or increased at the vendor's sole discretion without notice. The

purchaser acknowledges and accepts that the actual unit purchased may be a reverse layout to the plan shown. All materials, specifications, details and dimensions, if any, are approximate and subject to change without notice in order to comply with building site conditions, and municipal, structural, architectural and/or vendor requirements, and any other requirements by law or regulation. Actual living areas may vary from floor area stated. Floor areas have been measured and may vary in accordance with Tarion Warranty Corporation Bulletin #22. Bulkheads are not shown on this plan and may be located in areas of the Unit as required to provide venting and mechanical systems which may alter ceiling height dimensions provided on plans. Balconies, Terraces and Patios, if any, are exclusive use common elements shown for illustration purposes only and location and size are subject to change without notice. Window location, size and type may vary without notice. The length, width and directional position of the flooring are for illustration purposes only and may vary without notice. E.80.E.

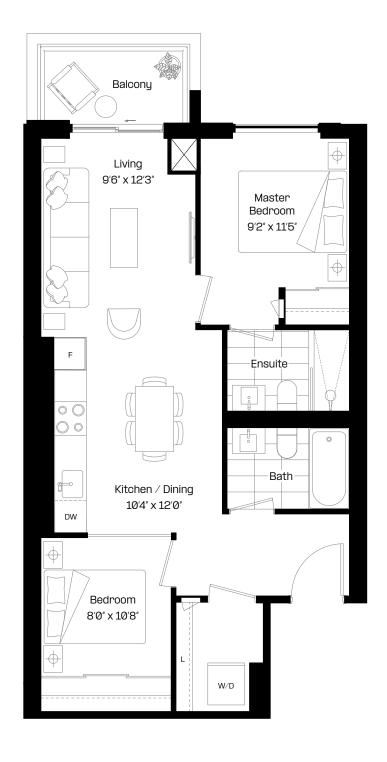


#### 2 Bed | 2 Bath

Interior: 692 sq. ft.

Exterior: 45 sq. ft.

Total: 737 sq. ft.





almadev



### 2 Bed | 2 Bath

Interior: 748 sq. ft.

Exterior: 168 sq. ft.

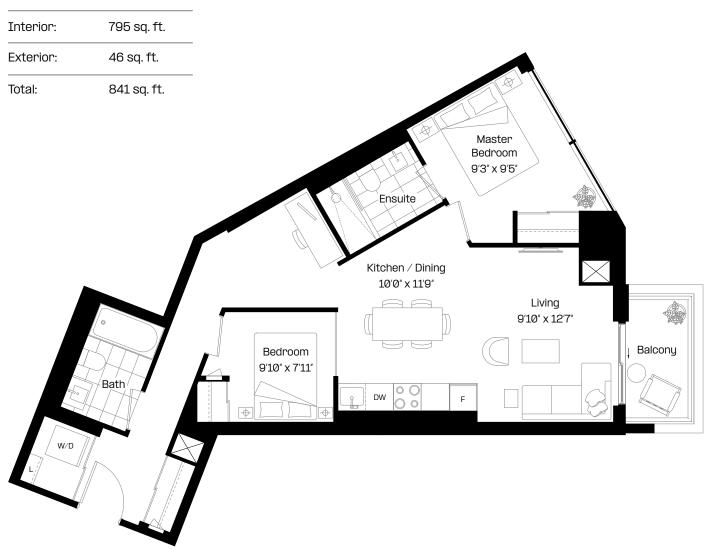
Total: 916 sq. ft.

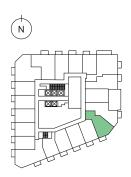


Level 6-38 almadev



#### 2 Bed + Media | 2 Bath





## Level 2-3 almadev



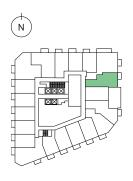
#### 2 Bed + Den | 2 Bath

Interior: 806 sq. ft.

Exterior: 45 sq. ft.

Total: 848 sq. ft.





#### Level 2-3

almadev

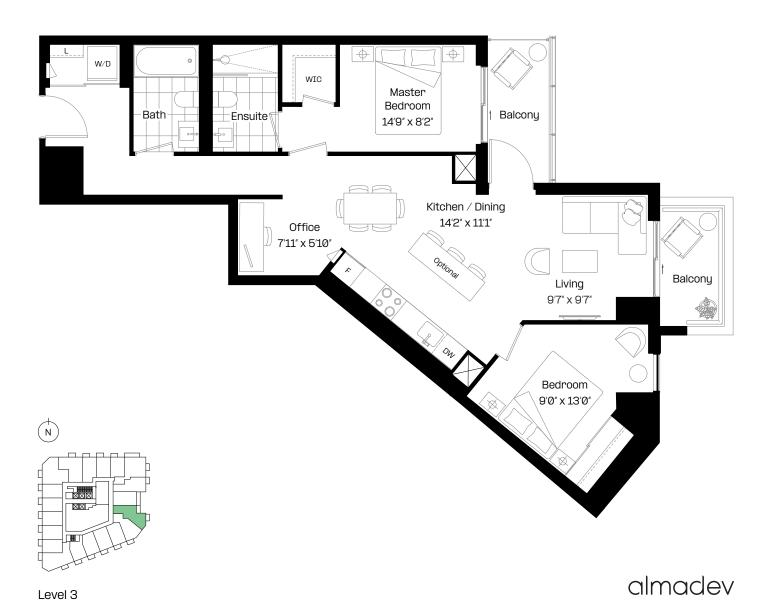


#### 2 Bed + Den | 2 Bath

Interior: 897 sq. ft.

Exterior: 99 sq. ft.

Total: 996 sq. ft.

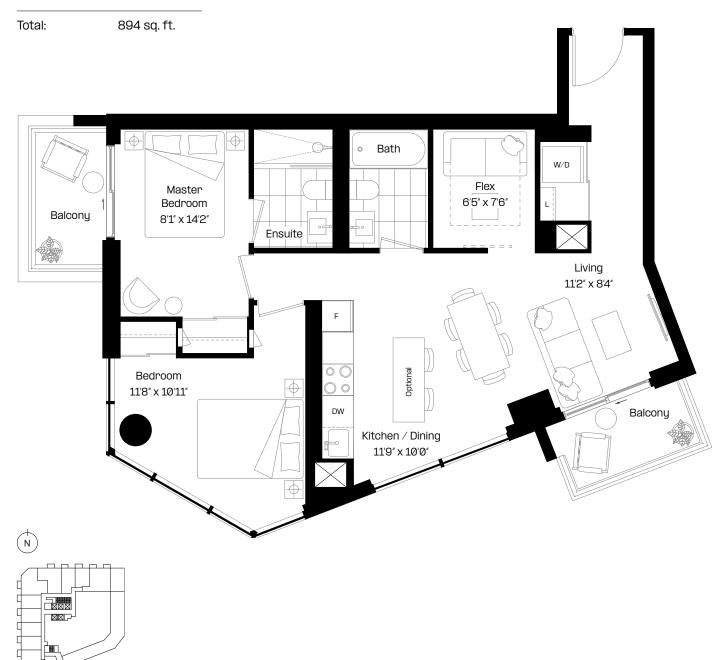


# LSQ1

#### 2 Bed +Flex | 2 Bath

Interior: 803 sq. ft.

Exterior: 91 sq. ft.



Level 4 almadev

### A-BD3



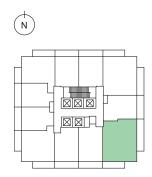
### 2 Bed + Flex | 2 Bath

Interior: 983 sq. ft.

Exterior: 216 sq. ft.

Total: 1199 sq. ft.





Level 6-17

almadev

# **A-BD3** (**BF**)



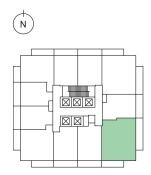
#### 2 Bed + Flex | 2 Bath

Interior: 983 sq. ft.

Exterior: 216 sq. ft.

Total: 1199 sq. ft.





Level 18-38

almadev

### A-C1



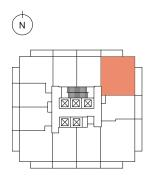
#### 3 Bed | 2 Bath

Interior: 908 sq. ft.

Exterior: 200 sq. ft.

Total: 1108 sq. ft.





Level 6-38

almadev

### A-C2



#### 3 Bed | 3 Bath

Level 2-3

Level 4



# **A-CD5** (BF)



#### 3 Bed | 2 Bath



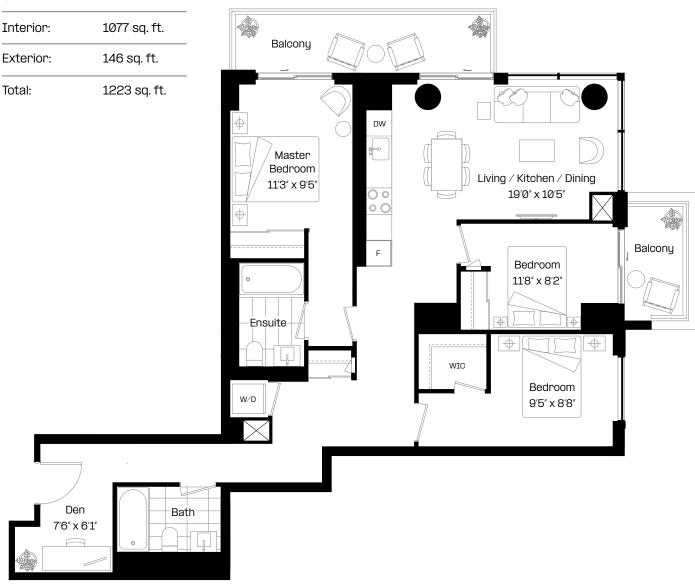


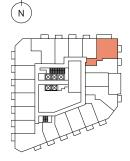
Level 2-3 Level 4 almadev

### A-CD3



#### 3 Bed + Den | 2 Bath





Level 2-3 almadev

### A-CD4



### 3 Bed + Flex | 2 Bath



Level 2-3 almadev